# 2023 Club Racing Sunday Series Oakville Yacht Squadron

97 Forsythe Street Oakville, ON 905-338-9379



## **Sailing Instructions**

### 1 Rules

- 1.1 The sailing instructions for this series will consist of the instructions in RRS Appendix S, Standard Sailing Instructions, and this sailing instructions supplement.
- 1.2 Appendix T of the RRS will be in effect.

### 2 Notices to Competitors

2.1 Notices to competitors will be posted on the Official Notice Board at OYS.

## 3 Changes to Sailing Instructions

- 3.1 Any change to the sailing instructions will be posted before 0900 on the day it will take effect.
- 3.2 Any change to the schedule of races will be posted by 2000 on the day before it will take effect.

## 4 Signals Made Ashore

4.1 Signals made ashore may be displayed from the OYS Flag Pole and as per 7.2 & 7.3.

### 5 Schedule of Races

5.1 Dates of races are as follows:

SPRING SERIES						
Date	May 28	June 4	June 11	June 18		
Race Number	SP1	SP2	SP3	SP4		
SUMMER SERIES A						
Date	June 25	July 2	July 9	July 16		
Race Number	SA1	SA2	SA3	SA4		
SUMMER SERIES B						
Date	July 30	Aug 6	Aug 20	Aug 27		
Race Number	SB1	SB2	SB3	SB4		
FALL SERIES						
Date	Sep 10	Sep 17	Sep 24	Oct 8		
Race Number	F1	F2	F3	F4		

## 6 Class Flags, Division and Fleet

- 6.1 A Fleet is all boats participating in a Series.
- 6.2 A Division is a group of boats with a common start.
- 6.3 A Class is a group of boats that are scored together.
- 6.4 Classes are specified in SI 9.4.

### 7 Courses

- 7.1 No later than 10 minutes before the first warning signal the Race Committee will display the course to be sailed in the Self Timing App (see Addendum B).
- 7.2 The course to be sailed may also be displayed on the Flag Pole approximately 1 hour before the start time of the race.
- 7.3 In the event of a conflict between the Self Timing App and the Flag Pole, the Self Timing App will take precedence.
- 7.4 The course diagrams are in Addendum A.

### 8 Marks

8.1 The marks used in this series are as follows:

Mark	Description	Coordinates
OYS Mark 1	Yellow cylinder w/ red numeral 1	43 25.842 N, 79 39.728 W
Water Treatment Buoy East	Yellow Special Purpose Buoy - Eastern	43°25.905′N 079°39.823′W
OYS 2 West	Yellow cylinder w/ red numeral 2	43°23.631′N 079°41.338′W
OYS 3 East	Yellow cylinder w/ red number 3	43°27.778′N 079°37.561′W

### 9 The Start

- 9.1 The starting line is between OYS Mark 1 and Water Treatment Buoy East.
- 9.2 NFS and FS Classes will have a start time of 13:00. The Self Timing App will signal the starting sequence at 12:55.
- 9.3 The Cruising Class shall start any time between 13:10 13:15, and record their own start time, which is defined as the moment their bow waterline crosses the start-finish line. They may record their start time in real time using the Self Timing App or enter their start time into the App after the start. Refer to Addendum B for instructions on use of the Self Timing App. Starts after 13:15 will be scored as a 13:15 start.

Class	Scoring	PHRF Rating	Start Number
NFS2		>160	
FS2	_	<=160	1
FS1	PHRF-LO ToT	>160	
NFS1		<=160	
Cruising		ALL	2

## 10 Change to the Next Leg of the Course

10.1 Race committee will not change the course.

### 11 The Finish

- 11.1 The finishing line is between OYS Mark 1 and Water Treatment Buoy East.
- 11.2 All boats will take their own finish time which is defined as the moment their bow waterline crosses the finishing line.
- 11.3 Boats may record their finish time in real time using the OYS Self Timing App, or enter their finish time into the app as soon as is practical following the race. This changes RRS 26.
- 11.4 Instructions for the OYS Self Timing App are found in Addendum B.

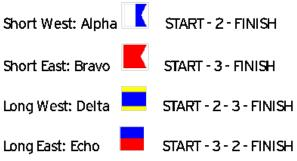
### 12 Time Limits

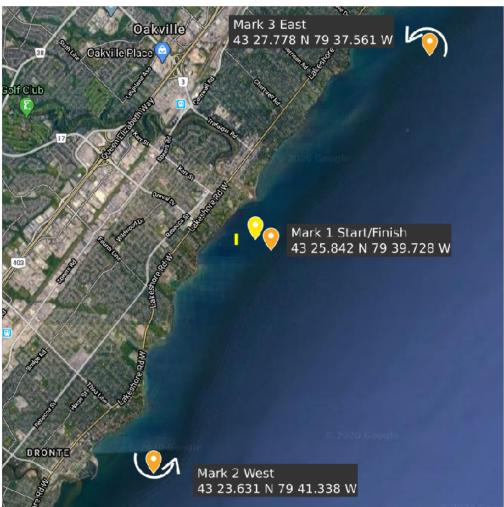
- 12.1 There is no Mark 1 Time Limit.
- 12.2 The Race Time Limit is 1700.
- 12.3 If no boat has finished within the Race Time Limit the race is abandoned.

## 13 Protest and Requests for Redress

- 13.1 Hearing request forms are available in the race office. Protests and requests for redress or reopening shall be delivered there within the appropriate time limit.
- 13.2 Protests shall be filed on-line at the OYS Protest Console.
- 13.3 For each Class the protest time limit is 1800 on the day of the race.
- 13.4 The Protest Committee may extend the Time Limit if they determine there is reason to do so.
- 13.5 Notices will be posted no later than 24 hours after the protest time limit to inform competitors of hearings in which they are parties or named as witnesses and where the hearings will be held.

### ADDENDUM A – COURSE DIAGRAMS

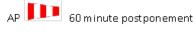




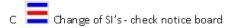
### ADDENDUM B - OYS SELF TIMING APP INSTRUCTIONS

Url for App: https://acmebot.com/time/

App will show Course numbers A/B/C/D







It is recommended to bookmark the url to your home screen in advance.

In the app, select your boat in advance, ensure your fleet and PHRF are correct. Contact the race director for corrections.

#### START:

NFS and FS, the App will sound the start sequence and count down the start.

Cruising fleet, click "start" as you cross the line or key in your start time inside the start window.

#### FINISH:

Click "finish" when you cross the line or key in finish time. Click "save" and view results.